AL SERIES

THE ALL PACK

The AL Series is a configurable area light with multiple applications. It can be configured as a dark-sky compliant, forward throw, or pole-mounted light.











Ask your Jarvis Lighting representative about pole mounting options!

CONSTRUCTION & COMPATIBILITY

- Heavy duty LEDs
- Patented, reversible two-part design
- Two optic distribution options
- Metallic reflector for maximum light output
- "Hands-free" wiring with knockouts on back & sides
- Available standard in durable bronze and white powder coat
- Compatible with 0-10V dimming controls
- Compatible with many photocells & motion sensors
- When combined with AL series slipfitter, compatible with all Jarvis pole-mounting tenons, bullhorns, and brackets

c Ustro Us

Intertek



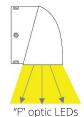
O-TOV DIMMING



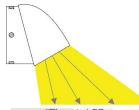




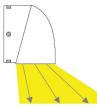
OPTICS & MOUNTING DIAGRAM



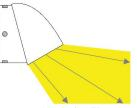
"F" optic LEDs Dark Sky Orientation



"F" optic LEDs Forward Throw Orientation



"W" optic LEDs Dark Sky Orientation



"W" optic LEDs Forward Throw Orientation

ELECTRICAL & LIGHT OUTPUT SPECIFICATIONS

MODEL	# LEDS	INPUT	POWER	LUMENS	CCT	CRI	PF	OPTICS
AL-100	1	120-277V 50/60 Hz	29W	3,182 lm	5000K	>70	>.9	W or F
AL-250	2		60W	6,354 lm				
AL-320	3		77W	8,403 lm				
AL-400	4		105W	11,780 lm				W ONLY

ORDERING CHART

PRODUCT FAMILY

AL SERIES: ALL PACK

METAL HALIDE EQUIVALENT

100 (100W equivalent, 29W) **250** (250W equivalent, 60W)

320 (320W equivalent, 77W) **400** (400W equivalent, 105W)

LED OPTICS

W (wide/angled) **F** (flood/direct)

<u>FINISH</u>

BRZ (bronze)
WHT (white)



www.jarvislighting.com • (800) 363-1075