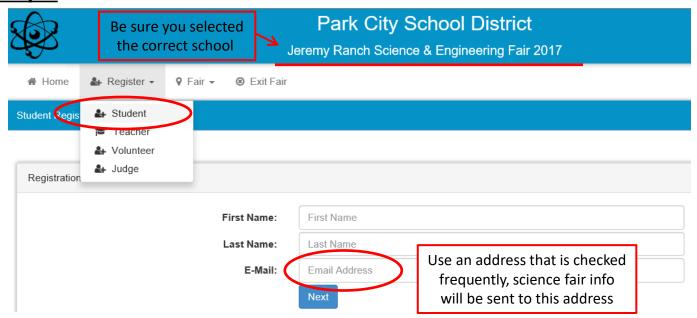
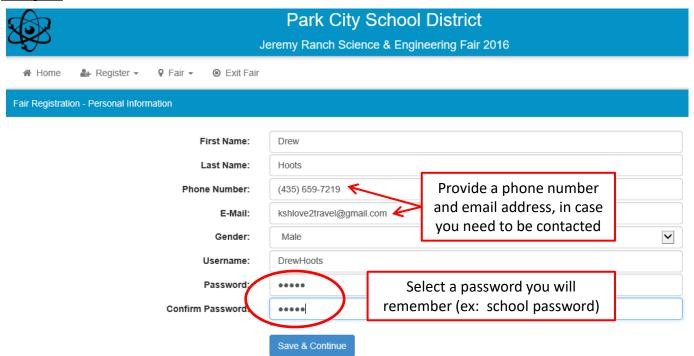
# Register a new project

## Step 1

http://parkcity.illuminatingsoftware.com/

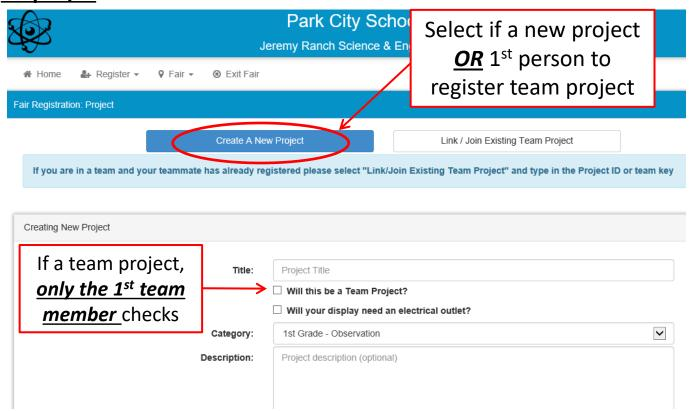


#### Step 2



# Register a new project

#### Step 3 / 4



#### Step 5

# Please select your school, teacher, and your grade. If your School and/or Teacher is not listed please have them register; you will be able to continue the registration process once your school and teacher have registered. Thank you. School: Jeremy Ranch Elementary Teacher: Hoots, Kent

~

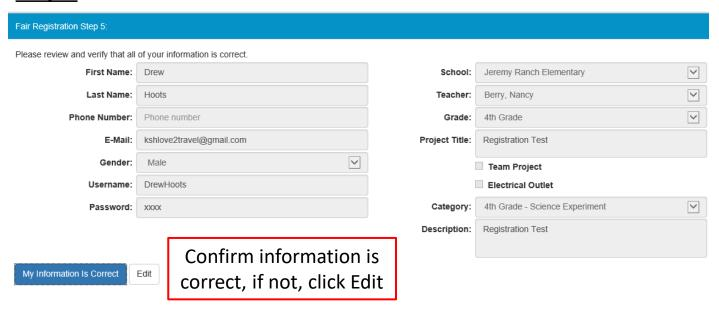
Grade:

3rd Grade

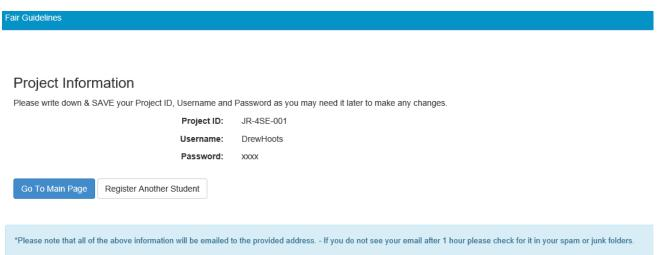
Save & Continue

# Register a new project

#### Step 6



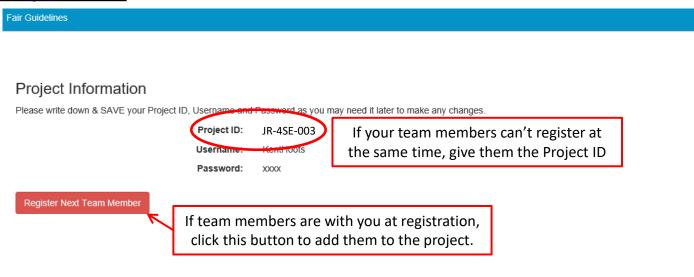
## **Step 7, Individual** (see next page for Team Project)



## **Team Project Registration**

<u>First</u> person to register from a team should follow Step 1-6. You will need to click "Team Project" on the "Create New Project" screen. You will receive a slightly different registration confirmation, below.

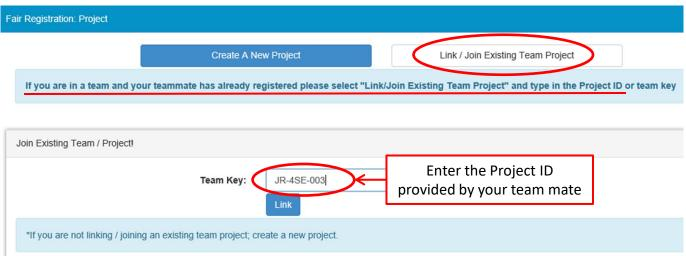
#### Step 7, Team



2<sup>nd</sup> & 3<sup>rd</sup> team members should perform the following instructions.

#### **See Step 1 & 2** (page 1)

## Step 3, Team (2<sup>nd</sup>/3<sup>rd</sup> Person Registering)



## See Step 4, 5, 6 (pages 2-3)