


The Baltics



2088
START-UPS



42%
OF ALL CEE
INVESTMENTS



24% ENGLISH SPEAKING

Start-ups per 100 000 inhabitants



Start-ups per 100 000 inhabitants



How Baltics compare...

BUSINESS ENVIRONMENT IN THE BALTIC STATES			
WORLD BANK EASE OF DOING BUSINESS 2019	19	14	16
EASE OF STARTING A BUSINESS 2019	24	31	15
WEF GCI 2019 - ICT ADOPTION	15	12	16
WEF GCI 2019 - SKILLS	22	24	15
WEF GCI 2019 - MACRO-ECONOMIC STABILITY	1	1	1
INNOVATION INDEX 2019	34	38	19

How Baltics compare...


INFRASTRUCTURE AND COSTS			
DESK COSTS AT A CO-WORKING IN THE CAPITAL (PER MONTH)	99-200 EUR	80-190 EUR	95-280 EUR
OFFICE SPACE COSTS PER 1 M2 FOR COMMERCIAL ACTIVITIES	10-16 EUR	9-16,5 EUR	9-16,5 EUR
THE COST OF LIVING PER MONTH 2-BEDROOM RENTAL APARTMENT (+UTILITIES)	260 - 1000 EUR	240 - 650 EUR	450 - 550 EUR
INTERNET SPEED (MBPS)	28.6	27.2	27.9
INTERNET EXPENSES 2017 (PER MONTH)	9,04 - 18,85 EUR	6,72 - 17,14 EUR	8,41 - 22,44 EUR

DESI Digital Public Services 100 50 NL AT IE SE MT FR PT LU EU BE UK SI CY IT PL DE CZ BG HU HR SK EL RO

Latvian Start-up Founder



Each year 50 new start-ups are founded







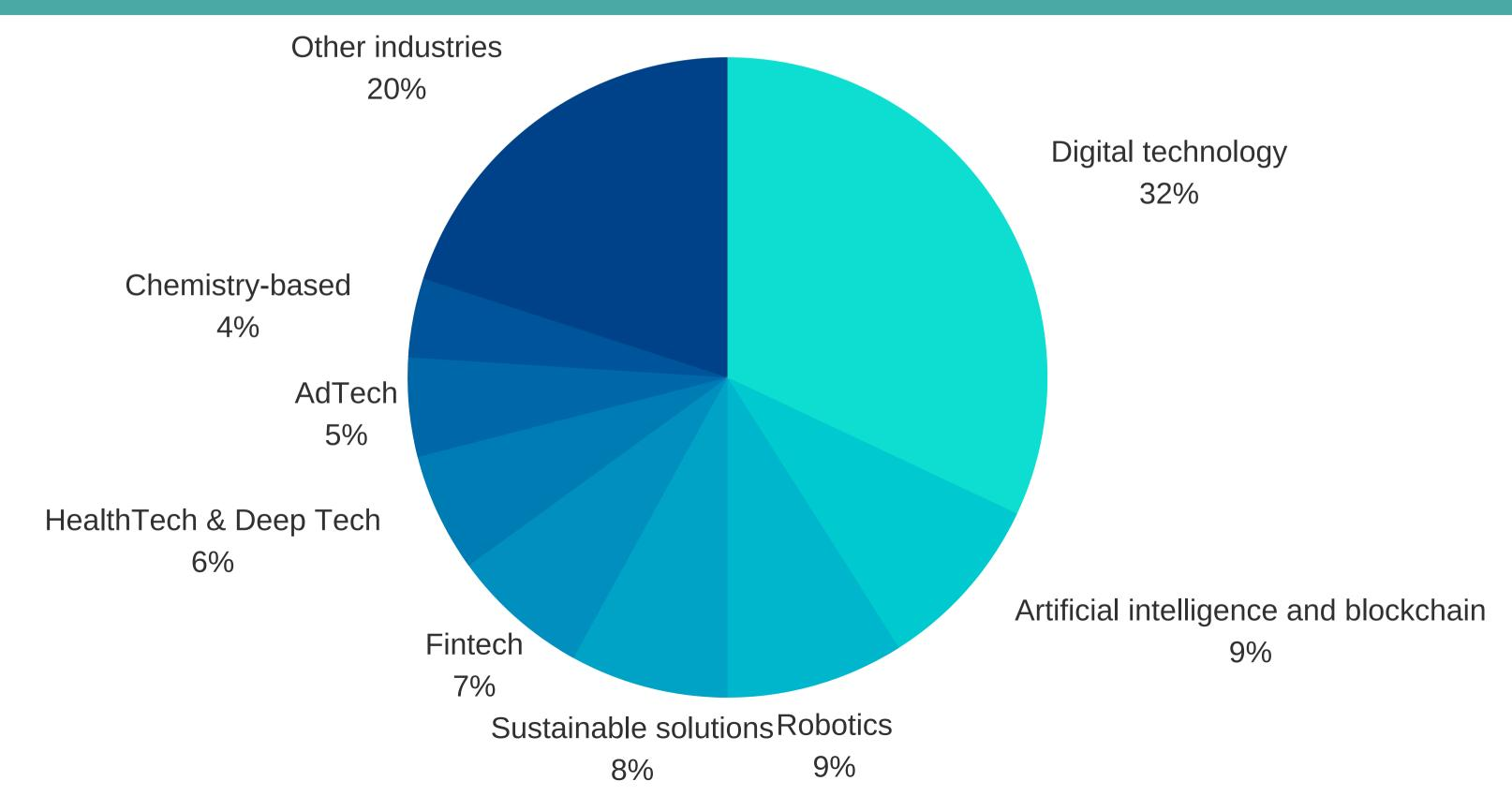
518 START-UPS 83% (<5 YEARS) 17% (>5 YEARS)

*ABOUT **50** IN IDEA DEVELOPMENT STAGE MORE THAN **45 MIL. EUR**PAID INTO THE BUDGET FROM
2012 - 2020

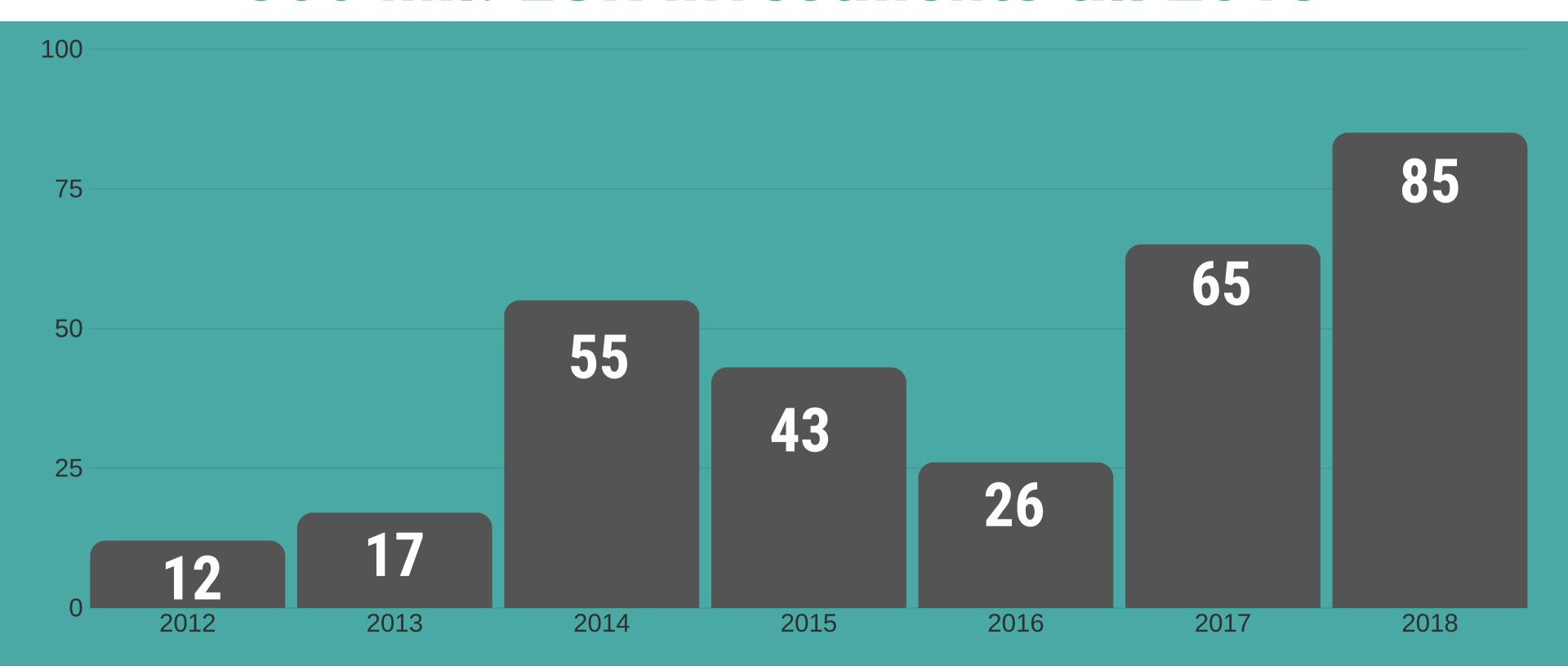
518 START-UPS EMPLOY OVER **2000 EMPLOYEES**

**34% ARE WOMEN

INDUSTRIES REPRESENTED BY THE LATVIAN START-UPS



Start-ups in Latvia have attracted more than 300 mil. EUR investments till 2018



Characteristics of attracted investments



VC FONDS (46%)
FINANCIAL INSTITUTIONS (23%)
BUSINESS ANGELS (6%)

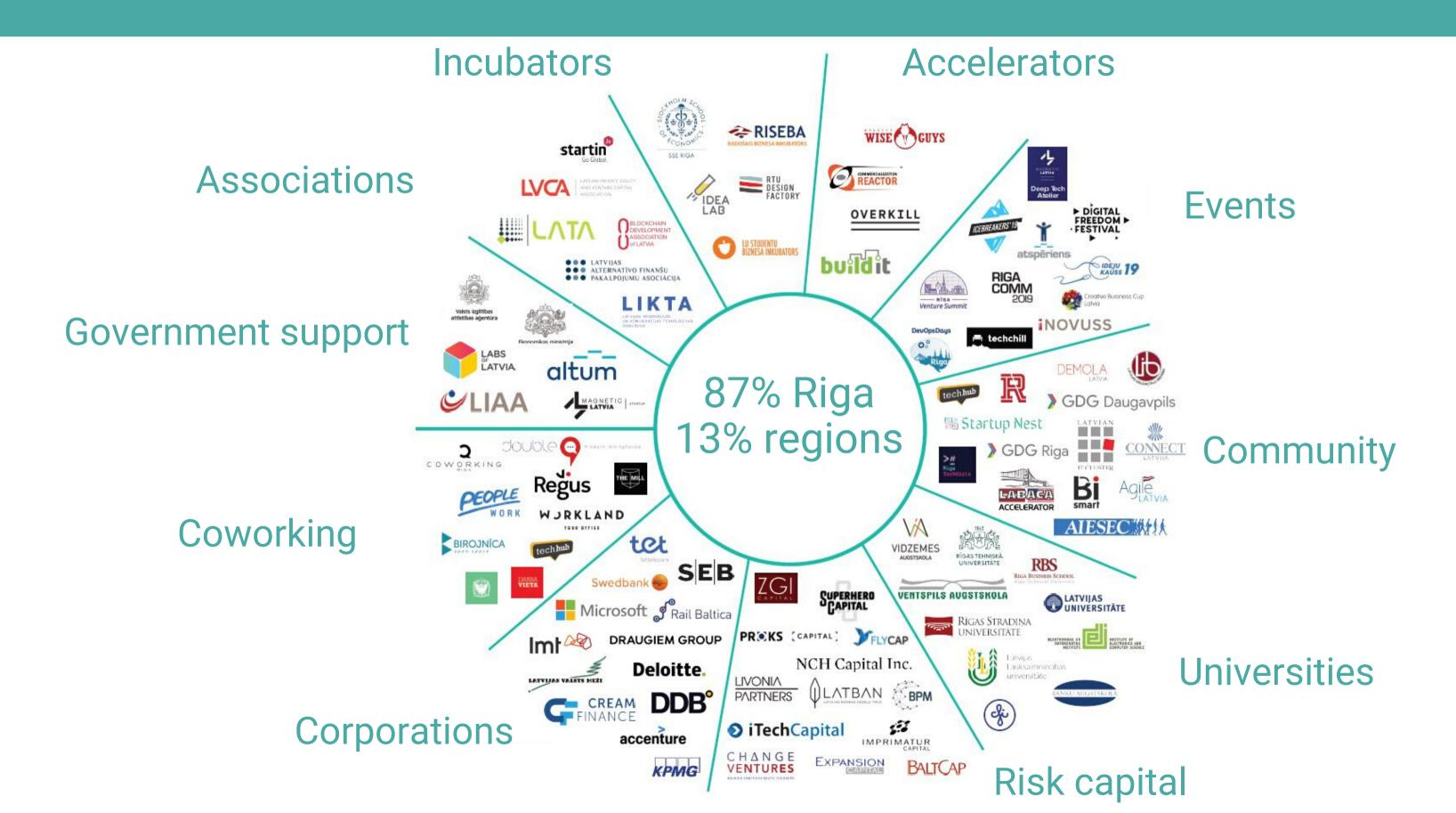


79% A, B, C STAGE 17% SEED STAGE



17% LATVIA, 12% USA, 11% EU

Latvian Start-up ecosystem



Other priorities

IT SPECIALISTS

ECOSYSTEMS

DIGITALISATION

